

#### Sales Shrink to a Paltry +1.1%, While Industry Deals With Stag-Flation

Overall sales for Q4/23 continued to slump to +1.1% down from +2.0% in Q3/23 and once again lower than forecasted at +1.7%. This represents the 10th quarter of retrenchment from the post-covid surge.

The graphs show a multitude of negative numbers both on a regional basis as well as by product types. The Northeast was down -0.6%, Canada -0.4%, The West up +0.1%, South +0.5%, and Midwest +3.2%.

The overall forecast for Q1 of 2024 calls for a slim gain of +0.5%. By region, very small gains are forecast for Northeast, Midwest, and Canada, while small decreases are projected for the South and the West.

As Reps tend to be a bit more positive in their projections than the resultant data, it is very safe to say that the Foodservice E&S market has entered a period of, at best, flat sales. This conclusion is also supported by the recent releases by the industry's public companies.

Qtrly Sales Forecast for North America				
Q1/24 vs. Q1/23				
0.5%				
Yearly Sales Forecast for North America				
2024 vs. 2023 202		2023 vs. 2022		
3.6%		5.9%		
Outobing: A c		107 10 07/07		
Quoting Activity for Q4/23 vs. Q3/23				
More	Less	No Change		
34%	23%	43%		
Consultant Activity for Q4/23 vs. Q3/23				
More	Less	No Change		
29%	22%	49%		
Jan San Sales for Q4/23 vs. Q4/22				
Equipment	Supplies	Disposables		
1.8%	1.4%	1.5%		

The forecast for all of 2024 is for an increase of +3.6%. With less than vibrant data on Quoting and Consultant measurements, this appears to be optimistic, and very likely based on the hopes for a second half rebound, when comparable numbers will be easier to beat.

Many economic terms are being shared in the financial media to describe the current state of affairs, ranging from Inflation, Deflation, Recession, Stag-flation, Shrink-flation (lowering of quality or size), or Soft-landing.

Stag-flation is the most appropriate label as higher prices for the most part hold, while volume, at best, is stagnant.

Executive Summary written by Michael R. Posternak, CEO PBAC and Associates, Eastchester, NY. mp@pbacrep.com

4th Quarter 2023

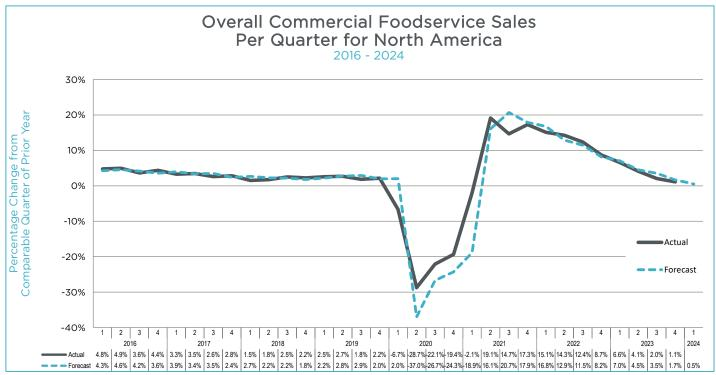


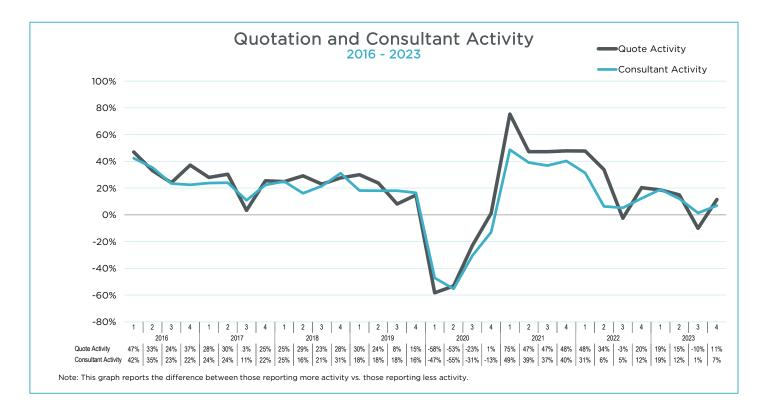
\*The overall industry sales growth is calculated using a weighted average based on the percentage of the total sales volume for the overall industry represented by the various sales categories: Equipment (77%), Supplies (6%), Tabletop (11%), and Furnishings (6%). Market numbers are based on the North American Association of Food Equipment Manufacturers (NAFEM) biennial "Size & Shape of the Industry" study.



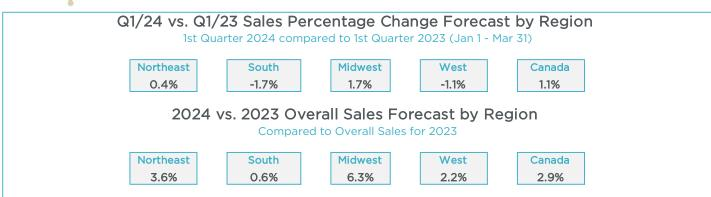
Q4/2023 Foodservice Business Barometer The commercial foodservice industry's

most definitive non-food sales/trend indicator

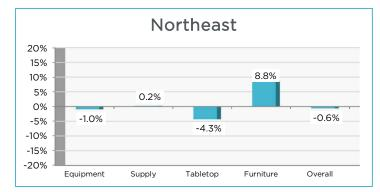


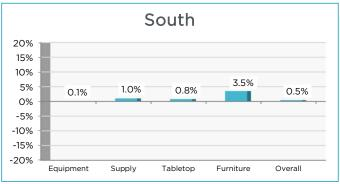


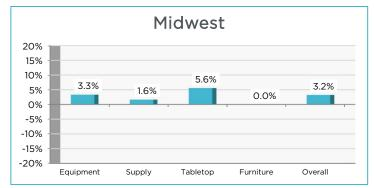




## 4th Quarter 2023 Sales Percentage Change by Region 4th Quarter 2023 compared to 4th Quarter 2022 (Oct 1 - Dec 31)











#### NORTHEAST includes the states:

CT, DC, DE, MA, MD, ME, NH, NJ, NY, PA, RI, VA, VT

### SOUTH includes the states:

AL, AR, FL, GA, LA, MS, NC, OK, SC, TN, TX

MIDWEST includes the states:

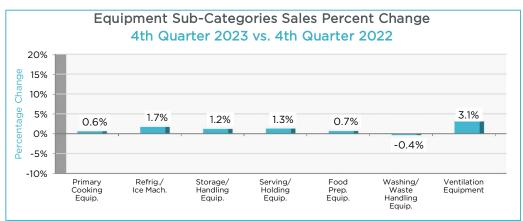
IA, IL, IN, KS, KY, MI, MN, MO, ND, NE, OH, W. PA, SD, WI, WV

#### WEST includes the states:

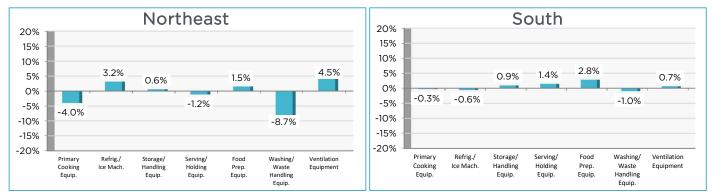
AK, AZ, CA, CO, HI, ID, MT, OR, NM, NV, UT, WA, WY

**CANADA includes all provinces and territories in Canada.** \*The overall industry sales growth is calculated using a weighted average based on the percentage of the total sales volume for the overall industry represented by the various sales categories: Equipment (77%), Supplies (7%), Tabletop (10%), and Furnishings (6%). Market numbers are based on the North American Association of Food Equipment Manufacturers (NAFEM) biennial "Size & Shape of the Industry" study.





# Equipment Sub-Categories Sales Percent Change by Region 4th Quarter 2023 compared to 4th Quarter 2022 (Oct 1 - Dec 31)



20%

15%

10%

5%

0%

-5%

-10%

-15%

-20%

4.4%

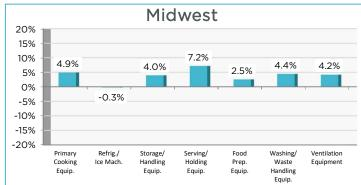
Primary

Cooking

Equip.

2.7%

-3.1%





-7.0%

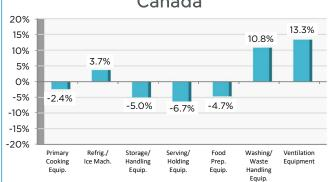
-7.0%

-14.5%

Ventilation

Equipmen

West



PLEASE NOTE: The Business Barometer Report is compiled for the exclusive use of the participating companies and MAFSI members. Oral or written disclosure or publication of the confidential aggregate report, in whole or in part, by the participating companies or MAFSI staff to anyone other than authorized participating companies is expressly prohibited.

Industry" study. Ventilation not weighted

NORTHEAST includes the states:

SOUTH includes the states:

WEST includes the states:

MIDWEST includes the states:

CT, DC, DE, MA, MD, ME, NH, NJ, NY, PA, RI, VA, VT

AK, AZ, CA, CO, HI, ID, MT, OR, NM, NV, UT, WA, WY

IA, IL, IN, KS, KY, MI, MN, MO, ND, NE, OH, W. PA, SD, WI, WV

CANADA includes all provinces and territories in Canada.

\*The equipment sub-category sales growth is calculated using a weighted average based on the percentage of the equipment sub-category sales volume represented by the various sales categories: Primary Cooking (25%),

Refrigeration/Ice Machines (32%), Storage/Handling (9%), Serving (16%), Food Prep (7%), Warewashing (11%) from the (NAFEM) biennial "Size & Shape of the

AL, AR, FL, GA, LA, MS, NC, OK, SC, TN, TX





# Q4/2023 Foodservice Business Barometer REP FIRM PARTICIPANTS

## Many thanks to the firms that participated in this quarter's MAFSI Business Barometer:

4 Star Reps, Inc.	Gabriel Group LLC	Permul Ltd.
AFS Anderson Foodservice Solutions	Greenwald Sales & Marketing, LLC	Premier Foodservice Solutions
Agences Hamilton Agencies	Hanna-Young & Associates - Region 18	Pro Reps West - Southern CA Office
Allied Technologies Food Equipment	Hollander Company	Professional Manufacturers Representatives, Inc. (PMR)
Beacon Sales Group LLC	HRI, Inc.	Pro-Quip Foodservice Equipment & Supplies Incorporated
Bob Waite & Associates	Johnson Pike & Associates, Inc.	R. Henry & Associates
Celco Inc.	Kain McArthur	Raleigh W. Johnson & Company
CMA Foodservice Solutions	KBC Specialty Products, Inc.	Schmid-Dewland Associates
Collis Group, Inc.	KLH Marketing, Inc.	Schmid-Wilson Group
Copperfield Agencies Limited	Limelight Foodservice & Hospitality	stage KOLSTAD associates
Daly & DeRoma Group	Link2 Hospitality Solutions	The Pantano and Pinilla Agency, Inc
Dedicated Foodservice Solutions LLC	LRM Rep Group	Thormann Associates
DJ Marketing & Associates	MAC Sales & Marketing LTD.	Total Source Equipment & Supply
DMM Enterprises, Inc.	Mid-West Associates	Total Tabletop Plus
E. Ruff & Associates, Inc.	Midwest Professional Reps, Inc.	Vader & Landgraf, Inc.
Equipment Preference, Inc. (E.P.I.)	Mirk Group	Viola Group
Equipment Solutions, Inc.	ONE SOURCE REPS	W. D. Colledge Co., Ltd.
Ettinger-Rosini / Waypoint	P3Reps-NNY/Lake Effect	Wyllie Marketing
Florida Agents, Inc.	PB & J Commercial Agents	YBR Marketing, Inc.
Food Equipment Representatives	PBAC & Associates LTD	Zink Foodservice
Food Service Solutions Inc.	Pecinka Ferri Associates	



# Business Barometer Category Product List

MAIN CATEGORIES	
Equipment Please note: as of Q315, "Thermometers and Temperature Monitoring Devices" (previously in Food Preparation Equipment) are now in Supplies.	Food Preparation Equipment, Janitorial & Sanitation Equipment, Primary Cooking Equipment, Refrigeration & Ice Machines, Serving & Holding Equipment, Storage & Handling Equipment, Ventilation, Warewashing, Waste Handling Equipment
Supplies Please note: as of Q315, "Menu and Message Boards" (previously calculated in Supplies) are now in Furniture.	Barware, Bakeware, Bins, Bus/Tote Boxes, Buckets (Ice & Wine), Buffetware, Can Openers, Chef Apparel/Shoes, Cleaning Tools, Colanders, Cookware/Pans/Pots, Cutting Boards, Knives/Cutlery Blocks/Sharpeners, Mixing Bowls, Storage Containers, Thermometers/Temperature Measurement/Food Safety, Textiles (Kitchen), Utensils/Tools (Kitchen)
Tabletop	Baskets, Beverage Pitchers/Servers, Candle Holders/Lamps, Candle & Chafing Fuel, Carafes/Decanters, Chafers, Covers, Dinnerware, Drinkware, Flatware, Glassware/Stemware, Linens (Napkins & Tablecloths/Covers), Menu Covers, Salt & Pepper Shakers, Serving Bowls/Plates, Servingware, Trays, Tray Stands
Furniture	Bars (Stationary & Mobile), Benches, Booths, Cabinets (Decor), Chairs, Coat Racks, Drive -Thru/Pass-Thru Windows, Heaters (Patio/Outdoor), Hostess Stands, Menu/Message Boards, Railings & Railings Fittings, Signs/Signage, Stools, Tables, Table Bases, Table Tops, Umbrellas
SUB-CATEGORIES	
Primary Cooking Equipment	Braising Pans, Broilers, Charbroilers, Cook-Chill Systems, Fryers, Griddles, Grills, Hot Dog Grills/Rollers, Microwaves, Oil Filtration Systems, Ovens, Panini Grills, Pasta Cookers, Ranges, Rice Cookers, Smokers, Steam Jacketed Kettles, Steamers, Tilting Skillets, Toasters, Waffle Bakers/Crepe Equipment
Refrigeration & Ice Machines	Air Curtains, Blast Chillers, Compressors, Condensers & Evaporators, Coolers, Doors (Walk-In/Insulated), Drop-In Pan Chillers, Freezers, Ice Cream Cabinets, Ice Machines, Refrigeration, Slush/Smoothie Machines, Soft-Serve Ice Cream/Yogurt Machines, Water Filter Systems
Storage & Handling Equipment	Cabinets, Carts, Conveyor Systems, Covers, Dispensers (non-food), Dollies (Can, Dish, Rack), Food & Ingredient Canisters & Containers, Hand Trucks/Utility Trucks, Meal Delivery Systems, Racks, Receiving Scales, Shelving, Work Tables (Bakers, Cooks, Makeup, Prep, etc.)
Serving & Holding Equipment	Beer Systems, Beverage Dispensers, Carving Stations, Coffee Equipment, Display/Merchandisers, Food Dispensers, Food Shields, Heat Lamps, Kiosks/Mobile Serving Units, Salad/Food Bars, Serving/Buffet Lines Serving Carts, Soda Fountains, Soup Kettles/Servers, Steam Tables/Hot-Food Tables/Bain Marie, Tea Brewers, Warmers
Food Preparation Equipment	Blenders, Breaders, Bread Slicers, Choppers (Dicers, Graters, Peelers, Non-Bread Slicers), Dough Preparation Equipment, Food Processors, Juice Extractors/Juicing Equipment, Meat Saws, Meat Tenderizers/Marinators, Mixers, Mixer Stands & Tables, Pasta Makers, Popcorn Carts/Machines, Salad/Vegetable Washers & Dryers, Scales, Slicers, Timers, Vacuum-Pack Machines
Warewashing & Waste Handling Equipment Please Note, as of Q416, Sanitation Equipment is included under Janitorial and Sanitation Equipment.	Booster Heaters, Can & Bottle Crushers, Can Washers, Drainboards, Faucets/Spray Units/Washers/Hoses, Flatware-Handling/Recovery Systems, Floor Troughs & Drains, Mats (Anti-Fatigues, Bar, Rubber, etc.), Pulpers & De-Water Equipment, Racks (Warewashing/Dishwashing Racks), Sinks, Tables (Dish), Warewashing/Dishwashing Machines, Waste Bins/Recycling, Waste Compactors, Waste Disposal Systems
Ventilation	Appliance Connectors, Grease/Exhaust Filters, Grease Interceptors, Fire Suppression Systems/Fire Extinguishers, HVAC - Exhaust Systems, Fans, Utility Distribution Systems, Ventilation & Hoods
Janitorial & Sanitation Lines	
Janitorial & Sanitation Equipment	Air Blowers/Carpet Dryers, Air Filtration Equipment, Bathroom Faucets and Faucet Systems, Bathroom Stall Doors, Dehumidifying Equipment, Eye Wash Stations, Pressure Washing Systems, Restroom Partitions/Stalls, Floor Scrubbers, Sinks, Toilets, Toilet Flushing Systems, Urinals
Janitorial & Sanitation Supplies	Baby Changing Stations, Brooms, Dusts Mops, etc., Brushes (Equipment Cleaning Brushes, Scouring Pads, etc.), Carpet Sweepers, Vacuums, Floor & Carpet Care Products, Carts (Janitorial), Cloths Microfiber, Hand Dryers, Mops, Buckets & Pails, Odor Control Chemicals & Devices, Paper Towel Dispensers, Soaps and Hand Sanitizers, Soap Dispensers, Stall Storage Systems, Toilet Paper and Sanitary Dispensers
Disposables	Disposable: Catering Trays and Serving Ware, Cloths Non-Woven, Concession Food Bags, Eco-Friendly Cups, Bowls, Flatware, Lids and Plates, Deli Food Safety Labels, Food Trays & Lids, Foam Food Cups, Bowls and Plates, Gloves, Garbage Bags, Paper Napkins, Paper Cups, Lids and Plates, Placemats (Disposable), Plastic Barware, Plastic Cups, Plates and Lids, Plastic Flatware, Take-Out Containers, Trash Can Liners